

CAP'2ER

The French environmental footprint calculator and decision making for ruminants production systems

> Jean-Baptiste Dollé Moreau Sindy, Aurore Vigan French Livestock Institute – Paris



Introduction

- Our objectives for the dairy/beef sectors
 - Reducing the milk carbon footprint (20% from 2015 to 2025)....
 -and improve dairy sustainability
 - Implementing knowledge on environmental burdens and dairy/beef farming
 - Training advisers and farmers
 - Disseminating low carbon practices
 - Developing a national strategy and a multi stakeholders partnership
 - Measuring the progress





A sustainability analysis in livestock



CAP'2ER is following IPCC methodology

	Sources	Methodology
Methane	Enteric fermentation	IPCC 2006 – Tiers 3 Sauvant et al, 2014
	Manure	IPCC 2006 – Tiers 2
Nitrous oxyde	Manure management, mineral fertilizers	IPCC 2006 – Tiers 1 and 2
Carbon dioxyde	Energy consumption	French data base
	Inputs	Ecolnvent, Ecoalim, 2016





CAP'2ER certified by







Consistency with other tools

- Comparisons in dairy production
 - CAP'2ER, Overseer Done
 - CAP'2ER, Cool Farm Tool Done
 - CAP'2ER, Farm Smart In the next months
- Comparisons in beef production
 - CAP'2ER, Carbon navigator, NAIA Done



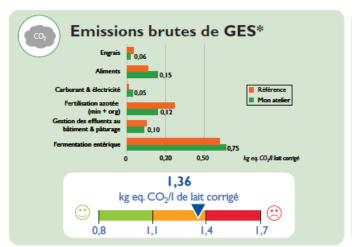
Two levels of assessment in CAP'2ER

CAP'2ER Level 1

- A simplified analysis
- 29 activity data / 1 hour to collect data and to present results to farmers
- To develop an observatory
- To highlight the link between practices and environment

CAP'2ER Level 2

- A Complete analysis
- 150 activity data / half day to collect data and to present results to farmers
- To simulate mitigation practices
- To build individual carbon action plans



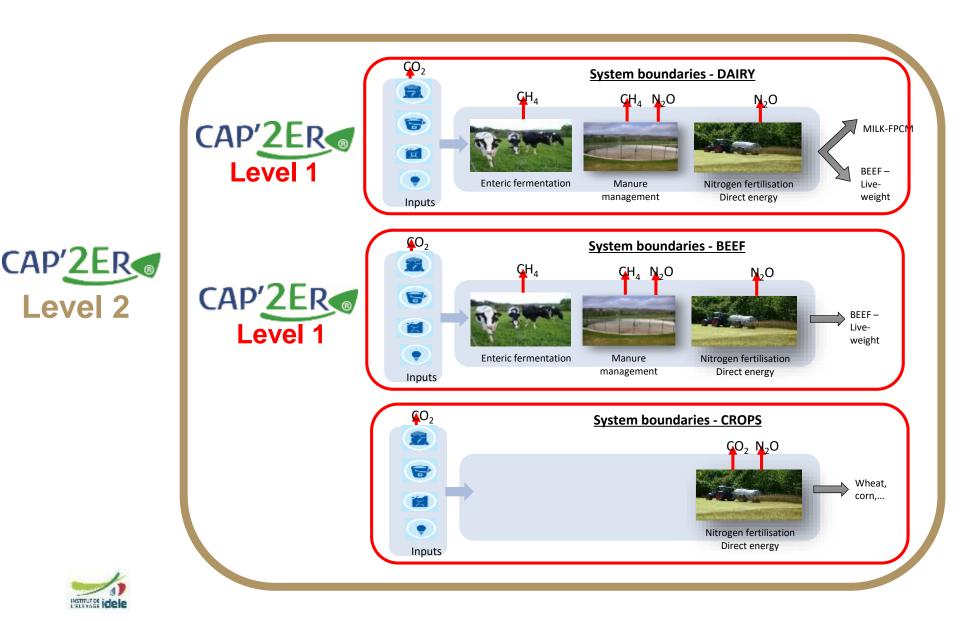





→ National data base



The system boundaries



A LCA whole farm assessment







Activity data

Herd

(animal categories and number, yield,..)

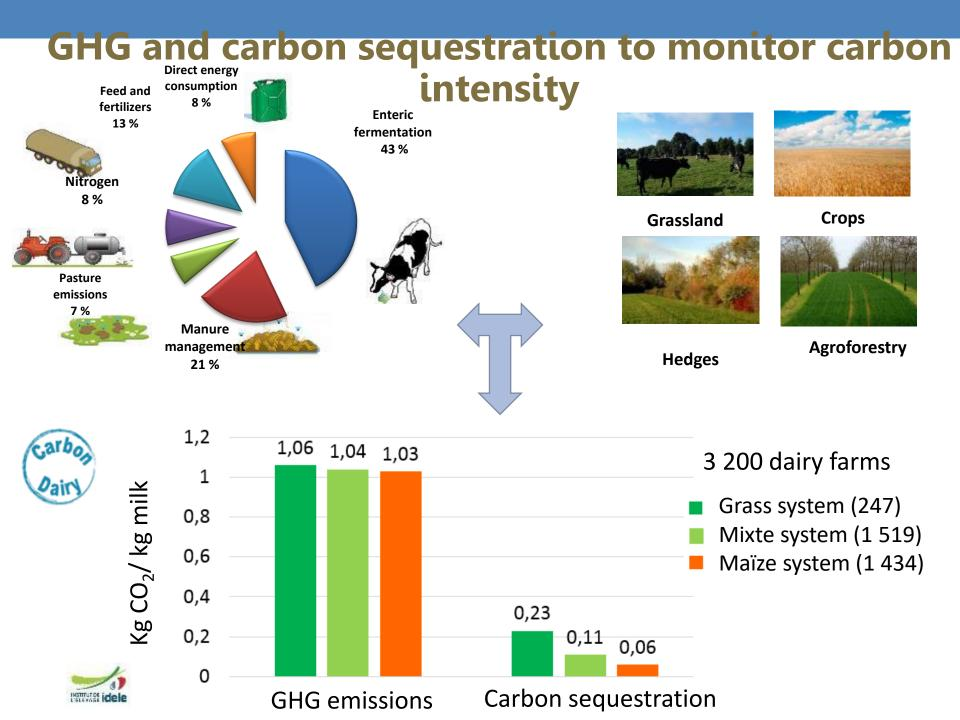
Manure management (shed, storage,...)

Areas (practices, rotation, fertilizers,...

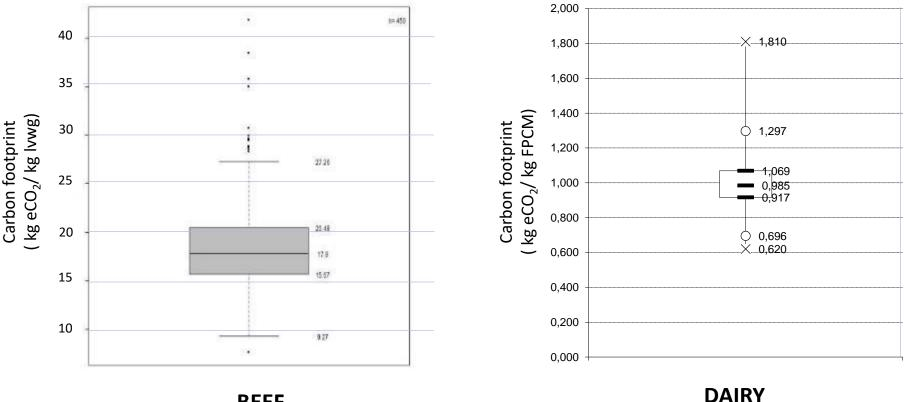
Feed (forage, concentrate, quality/quantity)

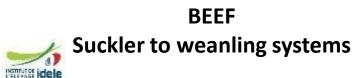
Energy consumption





Milk and beef carbon footprint Huge differences between farms

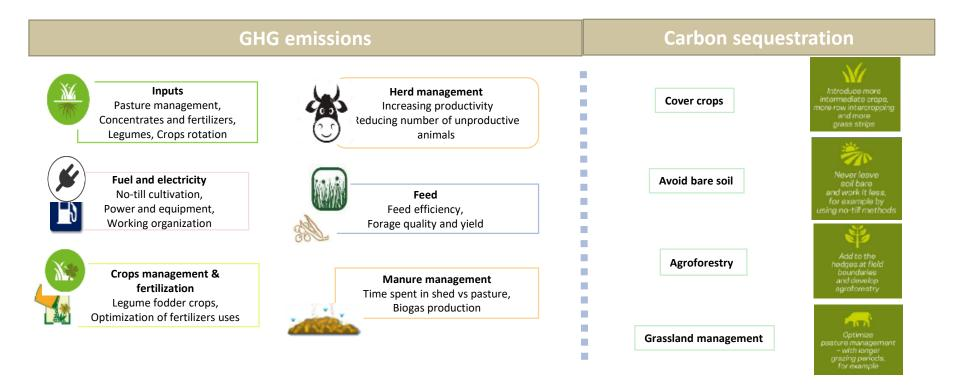




All systems



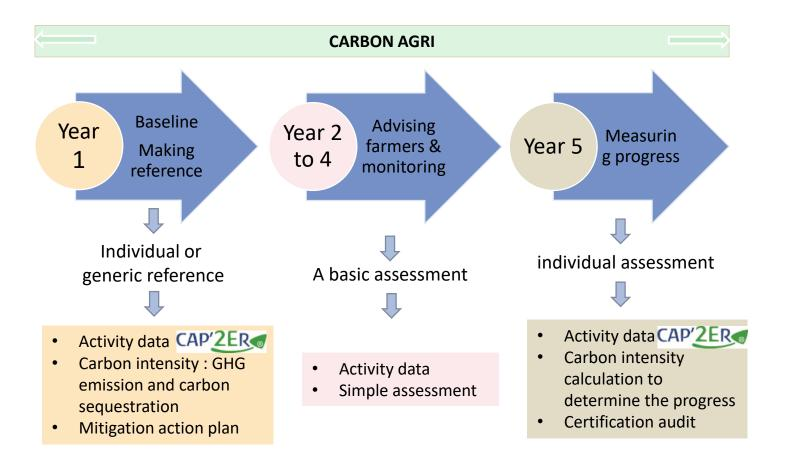
More than 40 mitigations practices







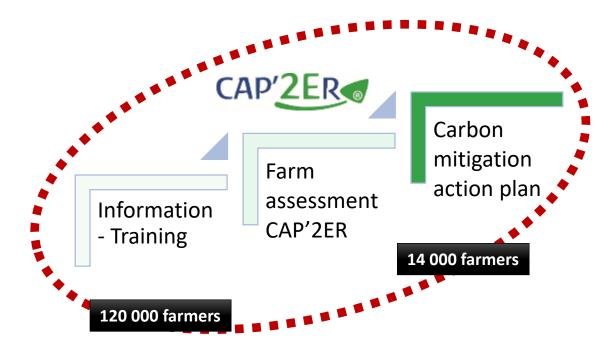
CAP'2ER for monitoring the progress





Involving farmers in a national carbon action plan

Several steps for involving cattle farmers





Two initiatives in course to reduce carbon intensity by using



Target : Reducing by 15 to 20 % the milk and beef carbon footprint

LOW CARBON DAIRY FARMS



BEEF CARBON







CAP'2ER® dissemination

- 05/11/2020 :
 - 250 organisations
 - 1 200 advisers trained,

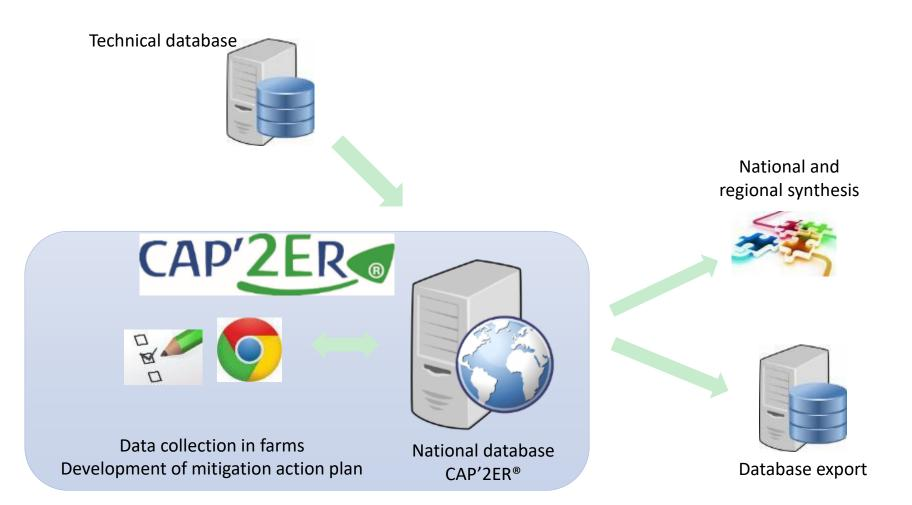


number of advisers trained





CAP'2ER Software





Development of CAP'2ER EU version

- Switzerland AGRIDEA : dairy and beef level 2
- Romania : milk and meat sheep farms level 1 and 2 – LIFE GREENSHEEP
- Italy Sardinia AGRIS : milk sheep level 1 and 2 LIFE GREENSHEEP
- Italy CREA : beef and dairy Production level 1 and 2
- Under discussion
 - Poland
 - Spain



Conclusion



- A national initiative and national tool for
 - Launching a national dynamic
 - Measuring environmental burdens with a common methodology
 - Developing a national observatory
 - Involving farmers and stakeholders
 - Reducing environmental burdens
 - Monitoring and measuring the progress

•





Thanks for you attention

Jean Baptiste DOLLE French Livestock Institute - IDELE Paris

